QUILT AS YOU GO Simply Done

My quilt classes appeal to both beginner and experienced quilters because when the class is over my students have a FINISHED quilt to take home and they are always excited about starting their next one.

My quilt as you go techniques can be adapted to fit many types of quilting, from crazy quilting to UFO's—I'd love to show you how!

My books are very popular, well reviewed, and Crazy Shortcut Quilts has been a best seller for nine years.

MARGUERITA MCMANUS

I travel in my RV and I may already be coming your way which would lower travel expenses.

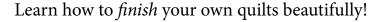
Please contact me via email at MMQuilts@gmail.com

For more information about my books and teaching schedule please visit my website at www.crazyshortcutquilts.com

Quilting Teacher, Bestselling Author








Quilt-As-You-Go is the answer that will have you loving your quilt and the process too. Learn my fun 'crazy' cutting and how to use your decorative stitches for machine quilting.



Crazy Shortcake



One layer cake, one yard of fabric and **two days** to make up this gorgeous crib sized quilt ~ that's all it takes!

My most popular class!

Learn the quick-cut process; decorative stitch quilting and the joining techniques on this super easy project and you're off to the races! Many quilters go on to make several of these a year - they are just that easy!

2 Day class

BRING YOUR OWN BLOCKS



Chose from a straight setting, a "built–in borders" setting, a wonky setting or an on–point setting to add to your blocks, to prepare them for quilt–as–you–go.

Straight and curved line machine quilting is covered and you'll learn the full quilt-as-you-go joining process to bring it all together.

I'll teach you a quick machine binding and my "pretty corners" and you'll be ready to finish your next UFO.


3 Day Class/Retreat

DOLL IN ONE

It's all about techniques and this class covers it all, in one little doll quilt.

You'll learn the crazy cutting techniques, how to use your decorative stitches to do the quilting, the critical 3–point trimming, the full joining process and a machine binding with my "pretty corners".

By the end of class you will have a full understanding of my very popular quilt-as-you-go techniques and a cute little doll quilt.



Then I'll demonstrate all the ways the techniques can be adapted to make larger crazy quilts, finish UFO's, make modern style quilts and make T-shirt quilts.

It's a class, mini-trunk show, lecture and inspirational session all in one day!

Small class size means personalized attention for everyone.

1 day class

